


LAMIGLAS 2012 MODELS GUIDE



49 NEW REASONS TO FISH WITH LAMIGLAS, AND 261 MORE YOU'VE TRUSTED FOR DECADES.

No one manufactures a larger selection of high performance, technique specific rods. Not in the U.S. Not in the world. This year alone, Lamiglas introduces 49 advanced new models to optimize new techniques and capitalize on new technologies.

Select a species. Choose a technique. Define a price range. Without question Lamiglas delivers multiple rod models that will excel in every form and function a fishing rod can. With more than 310 cataloged rods, 290 blanks, and countless privately branded rods, finding the perfect rod is no longer an elusive endeavor.

Just ask for the worldwide leader in performance fishing rods: Lamiglas.

NEW CGR 802 L - JARED JOHNSON KOKANEE ROD

Jared Johnson of Rocky Mountain Tackle is the king of trophy Kokanee. Since the introduction, everyone's been asking for an 8-footer to make trolling wider spreads easier. We delivered a new classic fiberglass model CGR 802 L to accomplish the task.

NEW XL 704 GLASS

This American built, supreme value family just keeps growing, and for good reason. The XL 704 is an exceptional all-fiberglass model designed for throwing lighter crankbaits and reaction baits. The soft action allows for more solid hook-ups on tentative strikes. You'll find it on page 4 in the "ultra-light" section.

NEW XMG: EXS 910 ML & EXC 94MT

These highly precise new spinning and casting models offer a wider variety of lengths without sacrificing the sensitivity XMG rods have become known for.

NEW CERTIFIED PRO KWIK SERIES

The XCC 934 Kenai Kwik is now the top rod choice for professional salmon guides from Alaska to California. For 2012, we expanded, enhanced and perfected a special group of Certified Pro Fiberglass and Composite rods into an entire family of "Kwik" rods. Better grab one fast.

NEW CLASSIC GLASS USA SERIES

Only one thing could improve the classic fiberglass action and durability of our epic Classic Glass Series... having them produced 100% in the U.S.A. It's about pride. It's about controlling every aspect of performance. It's about time.

INFINITY SI FLY

Endless opportunity awaits with our new Infinity SI Fly series. Fifteen, state-of-theart new blanks, with lighter faster action blanks, offer more distance and precise targeting. Truly unique is the new ISI 1178 SW, an 11' "switch rod" for fishing both double and single handed styles.

EXCEL INSHORE

Ten sensational new models create an all-encompassing series for targeting everything from redfish to trout to calico bass. Value priced with premium lightweight blanks and American Tackle Ring Lock guides. Lighter models feature split grip handles. Made in USA.

TRI-FLEX GRAPHITE SURF

The all-new sleek handle designs reduce weight, improve grip, and optimize balance. Lighter Fuji guides dial them in perfectly. Don't miss the new 10' and 11' one piece models.

MORE NEW ADDITIONS:

G1000 - G 1384T BIG FISH - BFC 7040W

SUPER SURF - SS 10MHSDH

BIG FISH - BFC 7640C TRI-FLEX GRAPHITE INSHORE - TFX 6015S SUPER SURF - SS 11MHSDH

Cover photo by: Alberto Knie





ROD MATERIALS

XMG 50 GRAPHITE THE NEWEST "SUPER" GRAPHITE.

This super graphite allows us to make smaller-diameter blanks with faster actions. The XMG 50 utilizes a blend of high-modulus graphite fibers to create a perfectly balanced, lightweight blank that is more responsive and more sensitive than anything on the market today.

CERTIFIED PRO GRAPHITE REMARKABLY LIGHTER AND STRONGER.

The Certified Pro series employ an all-new smaller-diameter blank design with an improved resin system to produce a 15 percent lighter-weight rod than comparable graphites on the market.

G1000 GRAPHITE A LAMIGLAS EXCLUSIVE.

This is our most distinguished and versatile material. We employ first generation graphite coupled with a special resin formula to reduce overall weight while maintaining exceptional flexibility.

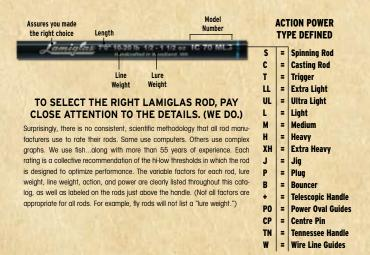
FIBERGLASS E-GLASS EARNED ITS PLACE IN HISTORY.

This material is structurally the most durable of the fiberglass family. The glass properties are expressly matched to each unique application. We use the same epoxy resins and technology in these rods as we do in our graphite rods to offer you lighter weight and improved sensitivity.

TRI-FLEX EXCLUSIVE GRAPHITE/FIBERGLASS CONSTRUCTION.

A graphite base and fiberglass overwrap is reinforced with graphite through the butt and mid sections. You get the best of both worlds. We refer to this as "tri-wall" construction. The tips are lightning fast and softer so they cast live bait as well as throw heavy iron, while the graphite reinforced portion of the rod gives tremendous fish-fighting control and lifting power.

WE'LL GLADLY BE HELD ACCOUNTABLE FOR OUR ACTIONS.



"Action" is the measurement of deflection or flex the rod exhibits under load, and more importantly, where that flex occurs along the length of the blank. "Extra Fast" actions concentrate more of the flex towards the tip. "Slow" actions distribute the flex progressively throughout the entire blank. Lamiglas rod actions are dictated by a variety of factors: the intended application, targeted prey, lure weight and line weight.

POWER. HOW MUCH DO YOU NEED?

Applicable to our salmon, steelhead, saltwater and bass rods, "power" is defined by the amount of pressure required to flex the blank. These rods are designed to optimally manage a specific range of lure and line weights. The heavier the line and lure, the more power you'll need to cast, fight and pull effectively. The lighter the line and lure, the less power you'll need.

WEIGHT. LOSE AS MUCH AS POSSIBLE.

A rod that feels heavier each time you cast eventually slows you down. The type and amount of material used contributes greatest to this factor. Lamiglas selects the lightest material and components for the job, but we resist the temptation to go "too light." We design rods that will cast for a lifetime, without ever leaving your arms lifeless.

TAPER, HERE'S THE SKINNY.

The measurement of the change in the diameter of the blank from tip to butt is known as taper. Many use the term synonymously with "action." But actually, taper is one of the factors which rod builders use to achieve the desired action. An aggressive taper at the tip creates a faster action. A straight taper (one which changes at an equal rate throughout the blank) creates a moderate or slower action.

PROLONG THE LIFE AND PERFORMANCE OF YOUR LAMIGLAS ROD.

Lamiglas fishing rods are built with the finest materials available and constructed to exacting standards. Our expectations of every rod are as high as those anglers who fish with them. With some common sense and careful handling, your Lamiglas rod will offer a lifetime of exceptional experiences.

LINE RATINGS

The individual characteristics built into each and every Lamiglas rod highlight the rods intended use. As a part of that, the strength and flex of the blank is balanced to the recommended line ratings. A Lamiglas rod is rated so that when the rod is held at a 45-degree angle or less, line within the rating will break before the rod does. Angles greater than 45-degrees transfer undue stress to the tip section of the rod (practically eliminating the ability of the stronger butt section to carry any load), and in extreme cases can result in rod failure with as little as 2 pounds of directed pressure. It is not only proper use that requires a rod angle of 45-degrees or less, but this is also the area where you'll find the greatest power from the rod and best control over the fish.

LURE RATINGS

Lure ratings provide a range of lure weights in which optimum performance is achieved. Using a lure that is lighter than the listed weight will not properly load the rod, casting distance and sensitivity will suffer. Using a lure that is heavier than the listed weight will overpower the rod. Again, distance and sensitivity will suffer, along with the compounded problem of overstressing the blank fibers.

REEL INSTALLATION AND REMOVAL

Prior to reel installation, lubricate the reel foot and the threads of the reel seat. Insert the reel and tighten the lock-nut finger tight. Shake the reel side-to-side and tighten again. Repeat the process until the reel no longer moves. Graphite reel seats should never be over-tightened and pliers should never be used in the process. Over extended periods, the reel seat hood may seize to the reel foot. Slowly loosen the reel nut. If it starts to seize, tap the hood. This will break loose the deposits that have built up over time. Continue to loosen the nut. If you do not tap the hood loose, you may separate the hood from the nut.

TRANSPORTATION

The key to rod transportation is eliminating sharp impact to the blank. The best place for a rod to travel is inside a protective tube. If not carried in a tube, the rods should not be left to bounce against other rods or terminal rigging (weights, heavy swivels, lures, etc.) At vehicle travel speed, sharp impacts from these items can fracture the rod blanks. The best way to transport multi-piece rods is with rubber bands holding the sections together. Always affix the sections tip-to-tip and butt-to-butt. This keeps the delicate tip from being crushed against the uneven and much larger handle. Also, do not use hair bands with a metal connecting clip on rods as the metal clip can scratch, or worse, fracture the blank.

STORAGE

Store rods in either the vertical or horizontal position. If leaned in a corner, a set or bow in the rod can occur over time. Never leave your rods where critters can get to them. Scents, salt from perspiration and other biologic contaminates are a sure-fire attraction to undesirables.

CLEANING THE ROD BLANK

The best cleaner we have found for cleaning the blank and handle is a mixture of one part isopropyl alcohol and four parts warm water, along with a good dose of liquid dish soap. Using a soft sponge, scrub the blank and handle, then rinse. Dabbing problem areas with the soap mix for a few minutes before scrubbing can soften heavy build-up. Once you have the rod clean, a coat of wax will simplify the maintenance of a beautiful finish. We recommend any of the carnuba based car waxes. Fish scales and many types of bait will not stick to a waxed rod and it makes cleaning a snap. If you are fishing everyday, a coat of wax every other week should suffice.

CLEANING GUIDES AND REEL SEATS

As strange as it may sound, the use of a toothbrush and toothpaste will remove the stubborn deposits on rod guides and reel seats. After cleaning the reel seats, coat with any light oil. This method works on all reel seats

AS NEW TECHNIQUES EMERGE, LAMIGLAS LEADS THE WAY.

Salmon and steelhead angling is about as technically-diverse as you can get. And it changes everyday. Pick any mile-long stretch of river and there's just cause for having a dozen different rods onboard to fish it effectively. Hence, the reason Lamiglas crafts more technique-specific rods than any other manufacturer. Jig, drift, back-bounce, troll, hover, back-troll, throw spinners, boondog, side-drift, pull plugs, side plane, mooch, etcetera, etcetera, and etcetera. Yeah, we've got specialized rods to do that. But we're also realists, understanding that when the rods in your garage start taking precedence over the food in your fridge, people will begin to ask questions. So, there are plenty of multi-purpose rods here as well.

XMG 50 • Certified Pro Kwik Series • Certified Pro • G1000 Series • Rogue River Special Norwest Special • G200 Series • Classic Glass USA • Classic Glass Series



XMG 50

XMG 50 rods prove that technology does increase performance. Constructed from a cutting-edge blend of high-modulus graphite fibers, XMG 50 rods combine an aerospace blank material with woven graphite or cork handles to deliver a fishing experience that maximizes every cast, strike and fight. You feel everything, yet marvel at the lack of weight. If your passion for fishing is greater than your available time, XMG 50's make the most of every moment.



CASTING	LGTH.	PCS.	LURE WT.	LINE WT.	HNDL	ACTION	POWER
EXC 89 MT	8′ 9″	2	1/2-1 3/8	10-20	1	Xtra Fast	Med/Hvy
EXC 92 M	9' 2"	2	1/4-5/8	8-15	1	Xtra Fast	Medium
EXC 94 MT	9' 4"	2	1/4-3/4	8-17	1	Mod/Fast	Mag Taper
EXC 96 M	9' 6"	2	3/8-3/4	8-15	1	Xtra Fast	Medium
EXC 10 M	10'	2	3/8-3/4	8-15	1	Xtra Fast	Medium
SPINNING	LGTH.	PCS.	LURE WT.	LINE WT.	HNDL	ACTION	POWER
EXS 92 M	9' 2"	2	1/4-5/8	8-15	2	Xtra Fast	Medium
EXS 96 LL	9' 6"	2	1/8-3/8	4-8	2	Mod/Fast	X-Light
EXS 96 L	9' 6"	2	1/4-1/2	6-10	2	Mod/Fast	Light
EXS 910 ML	9' 10"	2	1/8-3/8	8-12	2	Mod/Fast	Med/Lgt
EXS 106 ML	10′ 6″	2	3/8-3/4	6-12	2	Mod	Med/Lgt
MSDD Startin	a V+ ¢3	80				GH = Graph	nite Handle

CERTIFIED PRO KWIK SERIES

Take downs stay down! Formally our "Certified Pro Fiberglass" series, for 2012 we've fully integrated our proprietary fiberglass and graphite blend throughout the line and tagged them all as "Kwik" rods. Why? Because kwik results are the rule here. The XCC 934 and XCC 1064's have taken over the professional guide community as the ultimate trolling rod. Long, soft, and forgiving, these rods allow trolled and back-trolled plugs and bait to produce more action. The XCC 903, 934 and 1064 are sensational downrigger rods. We've added graphite handles to several models to enable effortless removal from rod holders. All models feature Fuji reel seats and Fuji Concept Guide System.



CASTING	LGTH.	PCS.	LURE WT.	LINE WT.	HNDL	ACTION	POWER
XCC 106 4F	10′ 6″	2	2-8	15-30	1	Mod	Med/Hvy
COMPOSITE	LGTH.	PCS.	LURE WT.	LINE WT.	HNDL	ACTION	POWER
XCC 801 GH	8′	1	1/2-1 1/2	8-15	2	Mod/Fast	Light
XCC 802 GH	l 8'	1	3/4-4	10-20	2	Mod/Fast	Med
XCC 803 GH	8'	1	1-6	12-30	2	Mod/Fast	Med/Hvy
XCC 903	9'	2	1-5	10-25	3	Mod/Fast	Med/Hvy
XCC 934	9′ 3′	" 2	1-8	15-30	3	Moderate	Hvy
XCC 934 GH	9′3	" 2	1-8	15-30	2	Moderate	Hvy
XCC 1064	10′ 6	5" 2	1-8	15-30	3	Moderate	Hvy
XCC 1064 GI	H 10' 6	5" 2	1-8	15-30	2	Moderate	Hvy

MSRP Starting At \$290

GH = Graphite Handle



SALMON/STEELHEAD



CERTIFIED PRO

Certified Pro salmon and steelhead rods represent the singular best value in premium performance rods, priced about \$100 less than their closest competition. Special blends of high and intermediate modulus graphites are used to achieve the optimum actions and ultra-small diameters. This is our backbone series where drift, jig, float, backbounce and centre-pin anglers find the technique-specific characteristics necessary to excel on the water every day. Select GH models are outfitted with graphite handles to further elevate their performance and long wearing comfort in the hand. Certified Pro models include Fuji Alconite Concept guides, exposed-blank reel seats on casting models and premium cork; nothing but the best.



CASTING	LGTH.	PCS.	LURE WT.	LINE WT.	HNDL	ACTION	POWER	TYPE
X 80 MBC	8'	1	1/2-6	10-25	5	Fast	Med/Heavy	Pro Bouncer
X 80 MBC GH	8′	1	1/2-6	10-25	3	Fast	Med/Heavy	Pro Bouncer
X 86 MTC	8' 6"	2	1/4-5/8	8-17	1	Ex Fast	Med/Mag	Mag Taper
X 89 MTC	8' 9"	2	1/2-1 3/8	10-20	5	Ex Fast	Md Hvy/Mag	Mag Taper
X 90 HC	9'	2	1-2 1/2	12-25	5	Fast	Heavy	Slmn/Stlhd
X 96 JC	9' 6"	2	1/4-3/4	6-15	1	Fast	Med	Stlhder Jig
X 96 MC	9' 6"	2	3/8-3/4	8-12	1	Mod/Fast	Med	Stihder
X 10 MC	10'	2	3/8-3/4	8-12	7	Fast	Med	Bill Herzog
X 10 MTC	10'	2	1/4-5/8	8-17	7	Fast	Med/Mag	Bill Herzog
X 106 MC	10' 6"	2	3/8-3/4	8-12	7	Fast	Med	D. Vedder
X 106 MHC	10' 6"	2	1/2-11/2	10-20	4	Fast	Med/Heavy	D. Vedder
X 113 M CP	11'3"	2	3/8-3/4	8-15	6	Mod	Med	Centre Pin
SPINNING	LGTH.	PCS.	LURE WT.	LINE WT.	HNDL	ACTION	POWER	TYPE
X 711 MTS	7′ 11″	1	3/8-3/4	8-12	2	Fast	Med	Drift/Float
X 82 MS	8' 2"	1	1/4-5/8	6-12	2	Fast	Med	Drift Float
X 86 MTS	8' 6"	2	1/4-5/8	8-17	2	Ex Fast	Med/Mag	Mag Taper
X 96 LS	9' 6"	2	1/4-1/2	6-10	2	Mod	Light	Lgt Drift
X 96 JS	9' 6"	2	1/4-3/4	6-15	2	Fast	Med	Stlhder Jig Spi
X 10 MS	10'	2	3/8-3/4	8-12	2	Fast	Med	Float
X 106 MLS	10' 6"	2	1/8-1/2	6-10	2	Mod	Med/Light	Stlhder Spin

MSRP Starting At \$320

GH = Graphite Handle

G1000 SERIES

The new metallic cranberry gloss finish is gorgeous and unmistakable! Beauty aside, performance is where the G1000 series shines. Lamiglas G1000 series earned their place in angling history by providing high-quality American-made fishing tools at an honest value. Most are highlighted with technique and territorial names like Hot Shot Magnum, Salmon Moocher and Russian River, but please don't assume these are the sole application in which these rods excel. Our Herring rod is an exceptional big bobber rod. The Hot Shot Magnum fishes divers and bait with result-generating perfection. And the Kenai rods knock the fins off salmon, wherever they swim. G1000 rods are purebred workhorses, accepting the challenges of demanding fish and techniques and responding with a power, form and function for a lifetime of heavy use. New features include American Tackle Ring Lock guides and blank-thru reel seats on drift fishing models. GH models denote graphite fore and rear grips-the ultimate long wearing, sensitive, comfortable and strikingly good-looking handle material.



CASTING	LGTH.	PCS.	LURE WT.	LINE WT.	HNDL	ACTION	POWER	TYPE
G 1330 T	8′	1	3/8-2	10-20	2	Ex Fast	Med/Mag	Hot Shot Mag
G 1380 T	8′	1	1-6	15-30	3	Mod/Fast	Heavy	Back Bouncer
G 1306 T	8' 6"	2	3/8-3/4	8-12	2	Fast	Med	Medium
G 1308 T	8' 6"	2	11/2-4	12-30	3	Mod	Heavy	Smn Moocher
G 1310 T	8' 6"	2	1/2-11/2	10-20	2	Fast	Med/Hvy	Medium Heavy
G 1313 T	8' 6"	2	3/8-11/2	8-17	2	Ex Fast	Med/Mag	Mag Taper
G 1314 T	8' 6"	2	1/2-1 3/4	12-25	3	Mod	Heavy	Kenai Special
G 1342 T	8' 6"	2	1/2-2	15-25	4	Mod/Fast	Heavy	Kenai Pro
G 1318 T	8' 6"	2	3/4-2 1/2	12-30	4	Fast	Ex Heavy	Kenai King
G 1324 T	9'	2	3/8-3/4	8-12	2	Fast	Med	Medium
G 1326 T	9'	2	1/2-1 3/4	12-25	3	Mod	Heavy	Salmon Mooch
G 1344 T	9'	2	1-3	15-40	4	Fast	Ex Heavy	Kenai Force
G 1316 T	9'	2	2-6	20-50	4	Fast	Ex Heavy	Kenai Killer
G 1348 T	9'	2	1-6	15-30	4	Mod/Fast	Heavy	Herring
G 1384 T	9'	2	1-6	15-40	4	Mod	Heavy	Trolling
SPINNING	LGTH.	PCS.	LURE WT.	LINE WT.	HNDL	ACTION	POWER	TYPE
G 1218	7' 6"	2	1/8-5/8	6-12	1	Mod/Fast	Med	Med/Light Spin
G 1307	8′ 6″	2	3/8-3/4	8-12	1	Fast	Med	Med Spin
G 1311	8' 6"	2	1/2-11/2	10-20	1	Fast	Med/Hvy	Med Hvy Spin
G 1313 S	8' 6"	2	3/8-11/2	8-17	1	Ex Fast	Med/Mag	Mag Taper
G 1315	8' 6"	2	1/2-1 3/4	12-25	5	Mod	Heavy	Kenai Spin
G 1342 S	8' 6"	2	1/2-2	15-25	5	Fast	Heavy	Kenai Pro Spin
G 1319	8' 6"	2	3/4-2 1/2	12-30	5	Fast	Ex Heavy	Kenai King Spin
G 1325	9'	2	1/8-1/2	6-12	1	Mod	Med	Med Light Spin
G 1367	9' 6"	2	1/8-1/2	4-10	1	Mod	Med Light	Light Spin

MSRP Starting At \$280



SALMON/STEELHEAD

ROGUE RIVER SPECIAL

Six outstanding rods designed for one of the most demanding (and rewarding) rivers in the United States. Rogue River Specials will target everything from half-pounders (RR 76 MTS) all the way to monster fall kings (RR 86 HC.) Upgraded from tip to butt, Rogue River Specials sport a stainless-framed zirconia ring guide system, blank-through reel seats on casting models and composite cork butt caps. Rich emerald green blanks are highlighted with green wraps and gold trim.





NORWEST SPECIAL

All the quintessential salmon and steelhead rods are right here. From the 7'9" back-bouncer through the five 8'6" casting and spinning models, you'll find the right rods for steelhead, pinks, sockeye, chum, silvers and kings. Completely redesigned, you'll appreciate the increased number of guides and the quality of the stainless steel frames and zirconia rings. Blank-through reel seats are standard on all casting models, along with composite cork butt caps throughout. All Norwest Specials are sharply dressed on deep blue blanks with contrasting blue and silver wraps.



G200 SERIES

These value-packed graphite spin and cast models make great salmon and steelhead rods. High-gloss deep blue blanks with blue wraps and contrasting metallic ice blue inlays, quality cork grips, cushioned hood reel seats, hook keepers and high-quality aluminum oxide guides. Features the Lamiglas one year limited warranty.



CLASSIC GLASS USA - NEW FOR 2012

Total American made pride in the palm of your hand. Lamiglas' highly skilled designers and builders take these all fiberglass rods to heroic levels of detail. The CGA 86 MHC is a stout, powerful and flexible plug puller. Downrigger anglers will find the CGA 90 DR a pedigree of the deep. The CGA 803 is a versatile plug and bait troller. All models feature Fuji guides and reel seats.



CLASSIC GLASS SERIES

MSRP Starting At \$230

These rods are for the plug pullers, backtrollers, herring trollers and downrigger anglers that excel on the water by keeping it simple. The premise behind moderate action glass rods is simple: if you allow a fish to get a firm hold of your bait or lure, the result will be a solid hook-up. And most often it really is just that simple. Traditional styling makes these rods all-around winners.



THE FLY FISHING EXPERIENCE OF A LIFETIME FOR A FEW HUNDRED BUCKS. NOW THAT'S PRICELESS!

Searching for perfection? Look no further than Lamiglas. We've gone to extensive lengths to design the perfect marriage of brawn and brains. All the attributes you desire are here and ready to join you wherever your adventures are headed. Suit your casting style and fishing conditions perfectly with our wide range of rod actions. Each and every Lamiglas fly rod is a testament to our commitment of exacting performance and unparalleled quality. These are rods built by hands that love to fish as much as you do. And when you've got one on the water you can tell. The details radiate skilled craftsmanship. The actions are clearly defined and meticulously derived. The components are matched to the intended technique with precision. All in all, Lamiglas fly rods instill great pride with every gorgeous, long cast.

Infinity SI Fly • G200 Graphite Fly

INFINITY SI - NEW FOR 2012

Endless opportunity awaits with our new Infinity Fly series. Fifteen, state-of-theart new blanks, with lighter faster actions, including 4 ultra long casting 9'10" models. Of special note, the 1178 is the first ever "switch" rod in our collection. A unique new hybrid cross of traditional casting and spey casting design. It's balance and handle design accommodates both methods to confidently swing steelhead flies on large rivers in the morning and work the brushy shores in the evening. Finished with exotic machined aluminum and carbon fiber reel seats.



MODEL	LGTH.	PCS.	LINE WT.	HNDL	ACTION
ISI 703	7'	3	3	1	Mod
ISI 764	7' 6"	3	4	1	Mod
ISI 904	9'	2	4	2	Fast
ISI 905	9'	2	5	2	Fast
ISI 906	9'	2	6	2	Fast
ISI 907	9'	2	7	3	Fast
ISI 908	9'	2	8	3	Fast
ISI 909	9'	2	9	3	Fast
ISI 910	9'	2	10	3	Fast
ISI 912	9'	2	12	4	Fast
ISI 9107	9' 10"	2	7	3	Fast
ISI 9108	9' 10"	2	8	3	Fast
ISI 9109	9'10"	2	9	3	Fast
ISI 9110	9'10"	2	10	3	Fast
ISI 1178 SW	11'	2	7/8	5	Fast


MSRP Starting At \$280



G200 GRAPHITE FLY

Our G200 series teaches a valuable lesson: High performance doesn't have to come with a big price tag. These moderately fast-action rods feature a gorgeous high-gloss deep blue finish, cork grips, custom wood-barreled, aluminum reel seats. Lamiglas one year limited warranty.





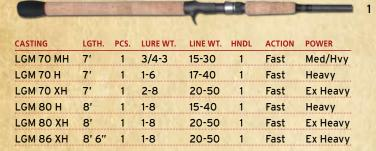
WE CONTROL THE RODS' ACTION SO YOU CAN CONTROL WHAT'S ON THE END OF THE LINE.

Whether you're casting something that looks like a household pet for muskie, detecting the breath-like bite of a deepwater walleye or plowing the lake for trout, Lamiglas has been there...thousands of times! There's a remarkable world of fishing to enjoy and we've learned most of it right along with our customers. It's taken decades of painstaking development but the proof comes from Lamiglas owners, tens of thousands of enthusiastic anglers who choose Lamiglas because they get more from their time on-the-water. It's the product of the Lamiglas formula, balanced tried-and-true actions and premium materials that transform the sport of fishing into a wonderland of fishing opportunity.

Muskie • G1000 • G200 • Ultra Light • Graphite Certified Pro • Certified Pro Fiberglass • Excel • Competitor Series

MUSKIE

Lamiglas musky rods are noticeably lighter and more responsive than ever with American Tackle Ring Lock guides and an all-new metallic cranberry finish. What hasn't changed is their foundation of proprietary G1000 blank material, incredible inherent power, durability and control over the largest lures and fish. Fuji reel seats and foam fighting butts.



MSRP Starting At \$274

G1000 GRAPHITE SPINNING

In the world of high-performance fishing rods there are few that rival the G1000 series. Newly updated with American Tackle Ring Lock guides and an all-new metallic cranberry finish. You'll notice a lighter, more responsive feel than ever before. From trout to bass to panfish, walleye and more, the opportunities for the G1000 series are as vast as your pride of ownership.



CASTING	LGTH.	PCS.	LURE WT.	LINE WT.	HNDL	ACTION	POWER
G 1210	6'	2	1/8-1/4	2-6	1	Mod/Fast	Light
G 1212	6' 6"	2	1/8-1/2	4-10	1	Mod/Fast	Med/Lgt
G 1213	6' 6"	2	1/4-3/4	6-12	2	Mod/Fast	Med
G 1214	7'	2	1/8-1/2	4-10	1	Mod/Fast	Med/Lgt
G 1215	7'	2	1/4-3/4	6-12	2	Mod/Fast	Med
G 1218	7' 6"	2	1/8-5/8	6-12	3	Mod/Fast	Med

MSRP Starting At \$172

G200 GRAPHITE FRESHWATER

These affordable rods boast high-quality graphite, components and features not normally found in this price category. Aluminum oxide guides, cushioned-hood graphite reel seats, premium cork grips, hook keepers and a high-gloss deep blue finish. Lamiglas one year limited warranty.



2-8

Mod/Fast Ultra Lgt

MSRP Starting At \$96

MBS 702 UL 7'

ULTRA LIGHT CASTING/TROLLING/SPINNING

2 1/8-1/2

These ultra-light, progressive action rods will maximize your enjoyment of kokanee and trout, along with your hook-to-land ratio. Drawn from a number of rod families, MBC models are G200 rods, the GC 792 UL is a G1000 model and the FC 76 UL and CG 70 DR are fiberglass rods. The CGR 802 L is the new Jared Johnson 8' signature rod that's perfect for widening your trolling spread.



CASTING	LGTH.	PCS.	LURE WT.	LINE WT.	HNDL	ACTION	POWER
MBC 702 UL	7'	2	1/8-1/2	2-8	1	Mod/Fast	Ultra Lgt
CG 70 DR	7'	2	1/16-1/4	4-10	2	Mod	Light
CGR 762 L	7' 6"	2	1/8-1/4	4-8	2	Mod	Light
FC 76 UL	7' 6"	1	1/16-1/4	4-8	1	Slow	Ultra Lgt
GC 792 UL	7′ 9″	2	1/8-1/4	4-8	1	Mod	Ultra Lgt
CGR 802 L	8′	2	1/16-1/4	2-8	1	Mod	Light
SPINNING	LGTH.	PCS.	LURE WT.	LINE WT.	HNDL	ACTION	POWER
MBS 702 UL	7'	2	1/8-1/2	2-8	3	Mod/Fast	Ultra Lgt

BASS/MUSKIE/FRESHWATER/WALLEYE

CERTIFIED PRO

Our largest, deepest selection of technically precise bass actions. Small diameter, highly responsive Certified Pro blanks are complimented by the finest Fuji components.



LGTH.	PCS.	LURE WT.	LINE WT.	HNDL	ACTION	PWR	TYPE
7'	1	1/4-3/4	10-20	1	Mod/Fast	4	Wormin' Jig
7'	1	1/4-1	12-25	1	Fast	5	Tx Rigs, Jigs, Senkos
7' 2"	1	1/4-1	10-20	1	Fast	4	Senko Special
7' 2'	1	3/8-11/2	12-25	1	Fast	5	Tournament Frog
8'	1	1-6	15-30	2	Mod/Fast	7	Big Bait Special
LGTH.	PCS.	LURE WT.	LINE WT.	HNDL	ACTION	PWR	TYPE
6' 6"	1	1/8-1/2	8-12	3	Fast	3	Jigs, Gitzits
7'	1	1/8-1/2	8-12	3	Fast	3	Dart Head, Jigs
6' 6"	1	1/16-1/4	4-8	3	Mod/Fast	2	Drop Shot
7'	1	1/16-3/8	4-10	3	Mod/Fast	2	Drop Shot Spcl.
7'	1	1/16-1/2	6-10	3	Fast	2	Drop Shot Spcl. II
7'	1	1/4-1/2	4-10	3	Mod/Fast	3	Poppin'
7'	1	3/16-1/2	8-14	3	Mod/Fast	4	Tx Rig, Light Jigs
LGTH.	PCS.	LURE WT.	LINE WT.	HNDL	ACTION	PWR	ТҮРЕ
7'	1	3/8-11/2	8-20	4	Fast	5	Mark Wilson Troll
7' 9"	1	1/2-2	12-25	4	Fast	5	Mark Wilson Troll
	7' 7' 7' 7' 2' 8' LGTH. 6' 6" 7' 7' 7' 7' 7' 7' 7' 7' T' T'	7' 1 7' 2" 1 7' 2" 1 8' 1 LGTH. PCS. 6' 6" 1 7' 1 6' 6" 1 7' 1 7' 1 7' 1 7' 1 CGTH. PCS.	7' 1 1/4-1 7' 2" 1 1/4-1 7' 2" 1 3/8-11/2 8' 1 1-6 LGTH. PCS. LURE WT. 6' 6" 1 1/8-1/2 7' 1 1/16-1/4 7' 1 1/16-1/2 7' 1 1/4-1/2 7' 1 3/16-1/2 LGTH. PCS. LURE WT. 7' 1 3/16-1/2 LGTH. PCS. LURE WT. 7' 1 3/8-11/2	7' 1 1/4-3/4 10-20 7' 1 1/4-1 12-25 7' 2" 1 1/4-1 10-20 7' 2' 1 3/8-11/2 12-25 8' 1 1-6 15-30 LGTH. PCS. LURE WT. LINE WT. 6' 6" 1 1/8-1/2 8-12 7' 1 1/8-1/2 8-12 6' 6" 1 1/16-1/4 4-8 7' 1 1/16-3/8 4-10 7' 1 1/16-1/2 6-10 7' 1 1/4-1/2 4-10 7' 1 3/16-1/2 8-14 LGTH. PCS. LURE WT. LINE WT. 7' 1 3/16-1/2 8-14	7' 1 1/4-3/4 10-20 1 7' 1 1/4-1 12-25 1 7' 2" 1 1/4-1 10-20 1 7' 2" 1 3/8-11/2 12-25 1 8' 1 1-6 15-30 2 LGTH. PCS. LURE WT. LINE WT. HNDL 6' 6" 1 1/8-1/2 8-12 3 7' 1 1/8-1/2 8-12 3 7' 1 1/16-1/4 4-8 3 7' 1 1/16-1/4 4-8 3 7' 1 1/16-1/2 6-10 3 7' 1 1/4-1/2 4-10 3 7' 1 1/4-1/2 8-14 3 LGTH. PCS. LURE WT. LINE WT. HNDL 7' 1 3/8-11/2 8-20 4	7' 1 1/4-3/4 10-20 1 Mod/Fast 7' 1 1/4-1 12-25 1 Fast 7' 2" 1 1/4-1 10-20 1 Fast 7' 2" 1 3/8-11/2 12-25 1 Fast 8' 1 1-6 15-30 2 Mod/Fast LGTH. PCS. LURE WT. LINE WT. HNDL ACTION 6' 6" 1 1/8-1/2 8-12 3 Fast 7' 1 1/8-1/2 8-12 3 Fast 6' 6" 1 1/16-1/4 4-8 3 Mod/Fast 7' 1 1/16-3/8 4-10 3 Mod/Fast 7' 1 1/16-3/8 4-10 3 Mod/Fast 7' 1 1/4-1/2 4-10 3 Mod/Fast 7' 1 3/16-1/2 8-14 3 Mod/Fast 7' 1 3/16-1/2 8-14 3 Mod/Fast CITH. PCS. LURE WT. LINE WT. HNDL ACTION 7' 1 3/8-11/2 8-20 4 Fast	7' 1 1/4-3/4 10-20 1 Mod/Fast 4 7' 1 1/4-1 12-25 1 Fast 5 7' 2" 1 1/4-1 10-20 1 Fast 4 7' 2' 1 3/8-11/2 12-25 1 Fast 5 8' 1 1-6 15-30 2 Mod/Fast 7 LGTH. PCS. LUREWT. LINEWT. HNDL ACTION PWR 6' 6" 1 1/8-1/2 8-12 3 Fast 3 7' 1 1/8-1/2 8-12 3 Fast 3 6' 6" 1 1/16-1/4 4-8 3 Mod/Fast 2 7' 1 1/16-3/8 4-10 3 Mod/Fast 2 7' 1 1/16-1/2 6-10 3 Fast 2 7' 1 1/4-1/2 4-10 3 Mod/Fast 2 7' 1 3/16-1/2 8-14 3 Mod/Fast 3 7' 1 3/16-1/2 8-14 3 Mod/Fast 4 LGTH. PCS. LUREWT. LINEWT. HNDL ACTION PWR 7' 1 3/8-11/2 8-20 4 Fast 5

MSRP Starting At \$250

CERTIFIED PRO FIBERGLASS

1/4-1

1/4-11/4

Crankbaits, spinnerbaits and topwater, all bass fishing basics that are made better with Lamiglas. We've capitalized on the slower response of fiberglass with precision actions that elevate your ability to generate solid hook-ups and get fish all the way to the boat without throwing the hook.



8-20

8-20

5

5

Mod

Mod

Crankin'

Rippin'

MSRP Starting At \$260

XCF 705

XCF 705R 7'



EXCEL

The Excel series offers more anglers than ever a renewed pride in owning and fishing an American made fishing rod. Feature laden with Lamiglas graphite construction, split grips, Aero Comfort Touch reel seats on spinning models and Fuji exposed blank reel seats on casting models, the deep metallic copper blanks are a delight to fish. The CM models are constructed with American Tackle Micro Lite guides. Toss lighter crankbaits and reaction baits with the new XL 704 glass rod. It's perfect.



CASTING	LGTH.	PCS.	LURE WT.	LINE WT.	HNDL	ACTION	POWER
XL 663 C	6' 6"	1	1/4-5/8	8-15	1	Fast	3
XL 664 C	6' 6"	1	1/4-3/4	10-20	1	Fast	4
XL 665 C	6' 6"	1	3/8-1	12-25	1	Fast	5
XL 703 C	7'	1	3/16-5/8	8-17	1	Fast	3
XL 703 CM*	7'	1	3/16-1/2	8-17	1	Fast	3
XL 704 C	7'	1	1/4-3/4	10-20	1	Fast	4
XL 704 CM*	7'	1	1/4-3/4	10-20	1	Fast	4
XL 704 GLASS	7'	1	1/4-5/8	8-20	4	Mod	4
XL 705 C	7'	1	1/4-1	12-25	1	Fast	5
XL 705 GLASS	7'	1	1/4-1	8-20	4	Fast	5
XL 734 C	7' 3"	1	1/4-3/4	8-20	1	Fast	4
XL 735 C	7' 3"	1	3/8-11/2	12-25	1	Fast	5
XL 7116 C	7' 11"	1	1/2-2	12-25	2	Fast	6
SPINNING	LGTH.	PCS.	LURE WT.	LINE WT.	HNDL	ACTION	POWER
XL 662 S	6' 6"	1	1/16-5/16	6-10	3	Fast	2
XL 663 S	6' 6"	1	1/8-3/8	6-12	3	Fast	3
XL 664 S	6' 6"	1	3/16-5/8	8-15	3	Fast	4
XL 702 S	7'	1	1/16-1/2	4-10	3	Fast	2
XL 702 SM*	7'	1	1/16-5/16	4-10	3	Fast	2
XL 703 S	7'	1	1/4-1/2	6-12	3	Fast	3
XL 704 S	7'	1	3/16-1/2	8-15	3	Fast	4

COMPETITOR SERIES SPIN AND CAST

MSRP Starting At \$162

Professional level Lamiglas performance in a concise set of rods in the full range of powers. Featuring our best fast-action designs and top-quality components, Competitors provide an astonishing value in performance—driven rods.



MSRP Starting At \$122

* American Tackle Micro Guides

THE DIFFERENCE BETWEEN HOOKING FISH AND BOATING FISH.

Smooth, precise and powerful, the premium materials and actions of Lamiglas saltwater rods maximize every opportunity. From Black Fin to Blue Fin, Stripers to Sailfish, Amberjack to Albacore, a Lamiglas rod is the smartest choice. Sensitive and responsive, you'll feel every head shake, counter every evasive move, and rejoice in the victory of hard-fought battles. With nearly 70 saltwater rods to choose from, starting around \$150, it's smart money as well. From the all-around versatility of Lamiglas Tri-Flex models, to the perfectionist qualities of our custom jigging rods, the right rod is right here to allow you to execute your saltwater passions like a professional.

Tri-Flex Graphite Saltwater • Tropic Pro Evo Jigging & Popping • Big Fish
Inshore Classic Graphite • Certified Pro Poppin' • Tri-Flex Graphite Inshore • Excel Inshore

TRI-FLEX GRAPHITE SALTWATER

Simplistically, Tri-Flex stands for our proprietary blank designs in which three layers of material, each carefully chosen to provide specific characteristics, are integrated at specific intervals within each blank. More to the point, these rods contain a combination of lightweight power, durability, sensitivity and structural integrity that will provide years, and perhaps decades, of exciting battles.



-	-			-		
CASTING	LGTH.	PCS.	LURE WT.	LINE WT.	HNDL	ACTION
BL 5630 C	5' 6"	1	1-6	20-40	4	Fast
BL 6620 C	6' 6"	1	1-3	10-20	1	Mod/Fast
BL 6625 C	6' 6"	1	1-4	12-25	1	Mod/Fast
BL 6630 C	6' 6"	1	1-6	15-30	1	Mod/Fast
BL 6640 C	6' 6"	1	2-8	20-40	1	Mod
BL 7020 C	7'	1	1-3	10-20	1	Mod/Fast
BL 7020 CGH	7'	1	1-3	10-20	2	Mod/Fast
BL 7025 C	7'	1	1-4	12-25	1	Mod/Fast
BL 7025 CGH	7'	1	1-4	12-25	2	Mod/Fast
BL 7030 C	7'	1	1-6	15-30	1	Mod/Fast
BL 7030 CGH	7'	1	1-6	15-30	2	Mod/Fast
BL 7030 CGH-SP	7'	1	1-6	15-30	2	Mod/Fast
BL 7040 LB	7'	1	1-6	20-40	1	Mod/Fast
BL 7040 C	7'	1	2-8	20-40	1	Mod
BL 7050 LB	7'	1	2-10	20-50	1	Mod/Fast
BL 7640 C	7' 6"	1	6-12	20-50	1	Mod
BL 8050 C	8′	1	6-16	30-50	4	Mod
SPINNING	LGTH.	PCS.	LURE WT.	LINE WT.	HNDL	ACTION
BL 7020 S	7'	1	1-3	10-20	1	Mod/Fast
BL 7025 S	7'	1	1-4	12-25	1	Mod/Fast

MSRP Starting At \$220





TROPIC PRO EVO JIGGING AND POPPING

We're very proud of our relationship with Nicola Zingarelli, global-fisherman and purveyor of the website Caranx.net. Nicola has been instrumental to the design of the Tropic Pro Jigging and Popping Rods. As a group, they represent a precision fishing system that will match any challenge presented by tropical waters worldwide. CJ and SJ models are jigging rods, while the SP models are popping rods. For 2011 the entire line has been revised and updated to feature an all-new Black Cherry finish and Fuji guides. Casting models include a Fuji palming reel seat. Also notice the Max Drag rating, perhaps the most important element on determining which models you may need.



CASTING	LGTH.	PCS.	LURE WT.	LINE WT.	HNDL	MAX DRAG	ACTION
TP 5615 CJ	5' 6"	1	2-5	10-20	1	8 lb	Fast
TP 5630 CJ	5' 6"	1	2-8	20-40	1	10 lb	Mod/Fast
TP 5660 CJ	5' 6"	1	5-16	50-80	1	22 lb	Mod/Fast
SPINNING	LGTH.	PCS.	LURE WT.	LINE WT.	HNDL	MAX DRAG	ACTION
TP 5615 SJ	5′ 6″	1	2-5	10-20	2	8 lb	Fast
TP 5630 SJ	5' 6"	1	2-8	20-40	2	10 lb	Mod/Fast
TP 5660 SJ	5' 6"	1	5-16	50-80	2	22 lb	Mod/Fast
TP 7030 SP	7'	2	1-3	15-30	3	10 lb	Fast
TP 8660 SP	8′ 6″	2	1-6	60-80	4	22 lb	Mod
TP 8680 SP SG	8′ 6″	2	2-10	60-100	5	24 lb	Mod

BIG FISH

Big Fish rods are the day-in and day-out offshore performers every angler needs. Their smooth, balanced designs are focused on 20- to 100-pound pound line classes, placing them in the heart of halibut, tuna, shark, large striper and wreck fisheries. Constructed with the finest materials and components, including aluminum reel seats, slick butts and roller tip where necessary. The 7040 W is a wireline rod with silicon nitrate guides. The 7640 C is our premiere cod rod.



CONVENTIONAL	LGTH.	PCS.	LINE WT.	HNDL	ACTION	POWER
BFC 4610	4' 6"	1	50-100	1	Fast	Ex Heavy
BFC 5010	5'	1	50-100	1	Fast	Ex Heavy
BFC 5610	5' 6"	1	50-100	2	Fast	Ex Heavy
BFC 5610 RT	5' 6"	1	50-100	2	Fast	Ex Heavy
BFC 6080	6'	1	30-80	2	Fast	Ex Heavy
BFC 66 XH	6' 6"	1	30-80	3	Fast	Ex Heavy
BFC 7040 W	7'	1	20-40	1	Mod/Fast	Heavy
BFC 70 H	7'	1	20-50	3	Fast	Heavy
BFC 7640 C	7' 6"	1	20-50	3	Mod/Fast	Heavy

MSRP Starting At \$162

INSHORE CLASSIC GRAPHITE SERIES

These premiere spinning and casting models are available in almost every length and power. If calico, yellowtail, albacore, stripers, and blues are your quarry, this is the rod series to own. Translucent pearl/blue blanks and Fuji components.



CASTING	LGTH.	PCS.	LURE WT.	LINE WT.	HNDL	ACTION
IC 66 MH	6' 6"	1	1/2-2 1/2	10-20	1	Fast
IC 66 H	6' 6"	1	2-5	12-25	1	Fast
IC 70 M	7'	1	3/4-11/2	10-20	1	Fast
IC 70 MH	7'	1	11/2-4	10-20	1	Fast
IC 70 H	7'	-1	2-5	12-25	1	Fast
SPINNING	LGTH.	PCS.	LURE WT.	LINE WT.	HNDL	ACTION
IC 70 MLS	7'	1	3/4-11/2	8-17	2	Mod/Fast
IC 70 MHS	7'	1	11/2-4	10-20	2	Fast
IC 70 HS	7'	1	2-5	12-25	2	Fast

MSRP Starting At \$260

CERTIFIED PRO POPPIN'

While offshore waters often receive the spotlight, epic battles in back bays and on the flats are far more numerous, especially with a Certified Pro Poppin' rod in hand. Crisp, accurate, and incredibly responsive, you'll find the perfect rods for small poppers, jigs, spoons and live bait. All Certified Pro Poppin' rods feature polished black blanks and Fuji Alconite Concept guides finished with black wraps and silver inlays, along with Fuji exposed-blank reel seats on casting models.

10000000000000000000000000000000000000								
SPINNING	LGTH.	PCS.	LURE WT.	LINE WT.	HNDL	ACTION		
XPS 662	6′ 6″	1	1/16-1/4	4-8	1	Mod/Fast		
XPS 702	7'	1	1/16-3/8	4-10	1	Mod/Fast		
XPS 702 X	7'	1	1/16-1/2	6-10	1	Mod/Fast		
XPS 703	7'	1	1/4-1/2	4-10	1	Mod/Fast		
XPS 704	7'	1	3/16-1/2	8-14	1	Mod/Fast		

MSRP Starting At \$250

TRI-FLEX GRAPHITE INSHORE

Cork handles immediately categorize these rods as "inshore," but don't overlook these nine highly capable models wherever the need for refined power of Tri-Flex Graphite exists. Equally at home casting swim baits to tuna as they are throwing eels to stripers or crabs to tarpon, with each trip you'll find yourself gravitating to these rods for their easy handling and can-do nature. The new TFX 6015S is our latest edition for throwing bucktails for striped bass, fluke and bluefish.



CASTING	LGTH.	PCS.	LURE WT.	LINE WT.	HNDL	ACTION
TFX 7020 CT	7'	1	1-4	8-20	2	Fast
TFX 7030 C	7'	1	3/4-3	15-30	1	Fast
TFX 7030 CT	7'	1	3-6	15-30	2	Fast
TFX 7040 CT	7'	1	4-10	20-40	2	Fast
TFX 7650 CT	7′ 6″	1	6-16	20-50	2	Fast
SPINNING	LGTH.	PCS.	LURE WT.	LINE WT.	HNDL	ACTION
TFX 6015 S	6'	1	1/4-1	8-17	2	Mod/Fast

MSRP Starting At \$270

EXCEL INSHORE - NEW FOR 2012

Excel rods do exactly what their name implies. The lightweight blanks with American Tackle Ring Lock guides are ideal for all inshore species. Specific actions for everything from redfish to trout to calico bass. Lighter models feature split grip handles. Finished in a metallic copper tone. Made in USA.



CASTING	LGTH.	PCS.	LURE WT.	LINE WT.	HNDL	ACTION
XLS 763 C	7' 6"	1	1/4-1/2	6-15	4	Mod/Fast
XLS 764 C	7' 6"	1	3/8-3/4	8-20	3	Mod/Fast
XLS 764 CF	7' 6"	1	3/8-3/4	8-20	3	Fast
XLS 765 C	7' 6"	1	1/2-1	10-20	3	Mod/Fast
XLS 765 CF	7' 6"	1	1/2-1	10-20	3	Fast
SPINNING	LGTH.	PCS.	LURE WT.	LINE WT.	HNDL	ACTION
XLS 702 S	7'	1	1/8-3/8	4-10	1	Mod/Fast
XLS 763 S	7' 6"	1	1/4-1/2	6-15	1	Mod/Fast
XLS 764 S	7' 6"	1	3/8-3/4	8-20	2	Mod/Fast
XLS 764 SF	7' 6"	4	3/8-3/4	8-20	2	Fast
ALS 704 3F	10		3/0 3/4	0 20		1 431

SOME LOOK AT THE SURF AND SEE WAVES. WE SEE SPOON WATER, POPPER WATER & BAIT WATER.

Okay so we're obsessive. Instead of hugging the wife and remarking how beautiful the sunrise is, we're strapped in waders, our gaze fixated on breaking baitfish. What lure or bait? What size? No time for sightseeing, these opportunities only last so long. We talk about waves, but more so about rips, eddy-lines, points, and buckets. And in each instance compose the perfect tool for evoking a savage response from the fish that inhabit the spot. If we weren't so picky, we'd just build 10 or 11 basic rods and call it good. But we consider every moment on the water precious, and whether it's the longest cast, perfect lure action, or both, there's more that 60 Lamiglas surf rods to get the job done right.

Alberto Knie Extreme Series • Super Surf Series • Ron Arra Pro Surf • Big Bang Heaver
Tri-Flex Graphite Surf • Graphite Surf & Jetty • Surf King Series

ALBERTO KNIE EXTREME SERIES

"Fish 'til you drop." Most would consider it a fun display of enthusiasm for sport. For "Crazy" Alberto Knie, however, it's a factual description for a way of life. The Northeast's premier angler, instructor and seminar speaker on the subject of trophy stripers in the surf, the man is consumed by piscatorial conquest. Armed with a truckload of rods and tackle, he says simply, "Sleep is overrated. You can sleep when you're dead." And so it goes. While the rest of us are sleeping, Alberto is on the hunt, in the surf, casting to his next cow. This IGFA world record holder has long fished Lamiglas rods, and in 2011 we proudly introduced his signature series. The product of Knie and heralded custom rod builder Paul "Paco" Ernandez, the Alberto Knie Extreme series is the most "custom-production" rod series ever. Featuring intricate reinforced woven graphite handles with grip tabs, a stealth satin-clear finish and Fuji K-Frame guides complimenting the fiber-blended moderate/fast action blanks, the series is performance-optimized for the most serious enthusiasts.

	-	-					
CASTING	LGTH.	PCS.	LURE WT.	LINE WT.	HNDL	ACTION	
AKS 91	9'	1	1-3	12-25	1	Mod/Fast	
AKS 102	10'	2	3-6	17-40	1	Mod/Fast	
AKS 1162	11' 6"	2	3-6	17-40	1	Mod/Fast	

MSRP Starting At \$630






SUPER SURF SERIES

The first surf rod line to embrace high-strength braided lines, Super Surf rods combine superior casting performance with brute strength...within a small diameter rod that's light enough to comfortably fish all day long. The blanks are constructed from a proprietary blend of intermediate and high modulus graphite, and outfitted with the finest components available, including over-and-under-wraps on new Fuji K-Frame stainless guides with Alconite inserts. Two "DH" models feature our functional detachable handle system for ultimate versatility.

CONTRACTOR DE LA CONTRA				and the second		They be
	-	OR REAL	-		1110	
THE RESIDENCE PROPERTY.	ALTERNATIVE STATE	Section 2		111-2		LE CASI
CASTING	LGTH.	PCS.	LURE WT.	LINE WT.	HNDL	ACTION
SS 12 MHC	12'	2	3-12	20-50	3	Fast
DETACHABLE HANDLE SPIN	LGTH.	PCS.	LURE WT.	LINE WT.	HNDL	ACTION
SS 10 MHS DH	10'	2	2-6	17-40	1	Mod/Fast
SS 11 MHS DH	11'	2	3-6	17-40	1	Mod/Fast
SPINNING	LGTH.	PCS.	LURE WT.	LINE WT.	HNDL	ACTION
SS 91 MLS	9'	1	3/8-11/2	10-20	2	Mod/Fast
SS 9 MS	9'	2	3/8-2	12-20	2	Mod/Fast
SS 91 MHS	9'	1	1-3	15-25	3	Mod/Fast
SS 101 LS	10'	1	3/4-2	12-25	3	Fast
SS 10 MHS	10′	2	2-6	17-40	3	Mod/Fast
SS 101 MS	10'	1	3/4-3	14-30	3	Mod/Fast
SS 101 MHS	10'	1	2-6	17-40	3	Mod/Fast
SS 106 MHS	10′ 6′′	2	3-6	20-40	3	Mod/Fast
SS 11 MHS	11'	2	3-6	20-40	3	Mod/Fast
SS 111 MHS	11'	1	3-12	20-50	3	Fast

RON ARRA PRO SURF

Designed with guidance from five-time national distance casting champion, professional casting instructor and best-selling author Ron Arra, these fast-action surf rods offer incredible power, distance and control. Optimized for both traditional monofilament and high-strength braided lines with the Fuji Alconite Concept guide system.



BIG BANG HEAVER

MSRP Starting At \$320

In the Pacific Northwest, bank fishing for sturgeon is a way of life. For decades we've constructed the blanks custom builders have relied upon. The 13'10", two-piece Big Bang Heaver is a smooth-casting powerhouse suitable for the toughest fish, and conditions. Handles are rope-wrapped for long-wearing durability. Handles are rope-wrapped for long wearing durability. The Big Bangs feature all Fuji components.

SPINNING	LGTH.	PCS.	LURE WT.	LINE WT.	HNDL	ACTION				
NW 1310-2	13′ 10″	2	6-16	20-50	1	Mod/Fast				
MSRP Start	ing At \$4	30								

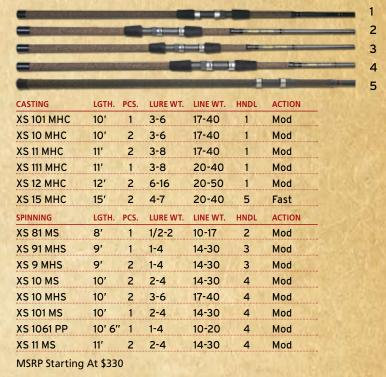
TRI-FLEX GRAPHITE SURF - NEW FOR 2012

The growth of Lamiglas Tri-Flex rods has been astounding, and our proprietary tri-wall construction technology is the main reason why. For 2012 we integrated the expertise of renowned custom rod builder Paul "Paco" Ernandez. Smooth and sleek is the core objective of this newly designed series featuring Fuji reel seats, lightweight Fuji guides, cork tape grips, black wraps with metallic green trim. Two one-piece models are destined to adorn the rod racks of innumerable surf bums.



GRAPHITE SURF & JETTY

Pick any beach, any pier, any jetty anywhere around the world and chances are there are fish to be caught...if you have the right equipment. These super-durable graphite rods are ideal for slick rocky shores and pounding waves. Soft tips aid in the right presentation, and the rods have plenty of power to put the brakes on when fish head for the rocks. The distinctive high-gloss, clear-coated design with black wraps and gold accents makes a bold statement. Final touches include Fuji guides, Fuji graphite reel seats and attractive, functional EVA and cork-tape handles.



SURF KING SERIES

From the leader in design and performance on the water comes a whole new challenge for our competitors, the Lamiglas Surf King series. These six rods represent a value unequalled in surf rods. Premium graphite blanks, the finest Lamiglas tapers, aluminum oxide guides and cork tape grips, finished with our black and silver wraps (which, by the way, look great in trophy photos). Be prepared to lug loads of fish up the beach, along with the extra weight of cash in your pocket. Lamiglas one year limited warranty.

AL RESIDENCE			S22535			-
	-		1000		2000	PRODUCT.
CASTING	LGTH.	PCS.	LURE WT.	LINE WT.	HNDL	ACTION
SK 10 MHC	10'	2	3-8	17-40	1	Mod/Fast
SK 11 MHC	11′	2	3-8	17-40	1	Mod/Fast
SPINNING	LGTH.	PCS.	LURE WT.	LINE WT.	HNDL	ACTION
SK 9 MS	9'	2	5/8-2	10-17	2	Mod/Fast
SK 10 MS	10'	2	2-4	14-30	2	Mod/Fast
SK 10 MHS	10'	2	3-8	17-40	2	Mod
SK 11 MHS	11'	2	3-8	17-40	2	Mod/Fast

LAMIGLAS CLOTHING



HOODED SWEATSHIRT 80/20 Cotton/Poly, heavyweight hooded sweatshirt. Black w/White logo Navy w/White logo M-XL \$28.00 XXL \$33.00 XXXL \$35.00



MICRO FLEECE 1/4 ZIP Made from high density 280 gram 2 way stretch micro fleece. Available in camo and black. Black Fleece M-XL \$60.00 XXL \$64.00 XXXL \$67.00 Camo Fleece M-XL \$80.00 \$86.00 XXL XXXL \$88.00



LONG-SLEEVE T-SHIRT 100% pre-shrunk cotton, black with silver Lamiglas logo. M-XL \$20.00 XXL \$24.00 XXXL \$27.00

XXXXL \$28.00



GRANYTE 6100 JACKET Wind and water resistant, breathable and fleece lined. \$65.00 M-XL \$70.00 XXXL \$72.00 Black with or without salmon icon.



STORMBLOC FLEECE 100% Polyester w/ nylon lining.High performance, windproof water resistant, non-piling fleece. Black M-XL \$134.00 XXL \$140.00 XXXL \$142.00 With or without salmon icon.

TUNDRA TECH RAINWEAR

Lightweight and coated with

Durable 3 layer technology.

durable water repeellant.

\$138.00

Burnt Orange

M-XL \$130.00

XXXL \$140.00



ZIP HOODY 50% pre-shrunk cotton, 50% polyester. Black with full Lamiglas sleeve logo. M-XL \$50.00 XXL \$57.00 XXXL \$65.00



GRIZZLY FLEECE STOCKING CAP Stocking cap Black \$22.00



Red Knit, Gray Knit No Salmon \$20.00 \$25.00



GRANYTE RAIN BIB Wind and water proof, 200% stretch material, lightweight in Forest Green. M-XL \$53.00

XXL \$58.00 XXXL \$60.00





Salmon Icon available on some items as noted (No Extra Charge!)



WASILLA HATS
heavily distressed pigment dyed 100% cotton
twill, unstructured. Burnt orange and navy.



woodsman camo heavyweight brushed cotton twill, six panel construction. \$22.00







HARBOR UNSTRUCTURED CAPS

Six-panel, unstructured, heavyweight twill crown and pre-curved visor. Washed. Adjustable back clasp. Sage, Navy blue, Red \$17.00 With or without Salmon icon.







TIOGA HAT
Features stitched seams.
Black/Silver, Red/Silver
\$20.00 With or without Salmon icon



COHO HAT
Tundra Tech 3 layer lamination
technology. Quick dry,wind and water
proof and extremely breathable.
\$34.00



SEATTLE HAT Innovative fabric lamination technology, with 4 way stretch fabric. Quick dry sweat band and Stormbloc shell fabric. \$34.00



LAMIGLAS TRUCKER CAPS Cool vented mesh back \$12.00



LAMIGLAS SIGNATURE CAPS 100% cotton with Velcro® closure. Red, Navy, White, Black, Green \$12.00



SIERRA HAT
Our best quality, best looking
cap. Structured, two-tone
sandwich visor, brushed twill
visor and crown. Black/Silver
\$20.00
With or without Salmon icon.



ROD RACK All-wood, free-standing large capacity, rod racks. 32-rod capacity \$240.00

Pegboard, wall mounted rack. 12-rod capacity. (Not Shown.) \$43.00

DRIFT BOAT OARS

Drift boat owners can now experience the power and performance of Lamiglas even when they're not fishing. More than 50 years of technical expertise in designing the finest fishing rods has expanded to produce the first line of quality drift boat oars with a level of perfection that's, well, perfect. Comfortable, lightweight, and powerful, Lamiglas texalium and graphite oars are available in the right styles and lengths to match the waters you row most. Complete counterbalanced oars, shaft and handle, or shaft-only models are available.



TEXALIUM COMPLETE OARS

MODEL	DESCRIPTION	a petito
LT086	Texalium Complete Oar 8' 6"	
LT090	Texalium Complete Oar 9'	
LT096	Texalium Complete Oar 9' 6"	
LTO10	Texalium Complete Oar 10'	
LT016	Texalium Complete Oar 10' 6"	

GRAPHITE COMPLETE OARS

MODEL	DESCRIPTION
LG086	Graphite Complete Oar 8' 6"
LG090	Graphite Complete Oar 9'
LG096	Graphite Complete Oar 9' 6"
LG010	Graphite Complete Oar 10'
LG016	Graphite Complete Oar 10' 6"

TEXALIUM OAR SHAFTS W/HANDLES

MODEL	DESCRIPTION	
LT086SH	Texalium Oar Shaft w/handle 8' 6"	
LTO90SH	Texalium Oar Shaft w/handle 9'	
LTO96SH	Texalium Oar Shaft w/handle 9' 6"	
LT010SH	Texalium Oar Shaft w/handle 10'	
LT016SH	Texalium Oar Shaft w/handle 10' 6"	

GRAPHITE OAR SHAFTS W/HANDLES

MODEL	DESCRIPTION	
LG086SH	Graphite Oar Shaft w/handle 8' 6"	
LG090SH	Graphite Oar Shaft w/handle 9'	
LG096SH	Graphite Oar Shaft w/handle 9' 6"	
LG010SH	Graphite Oar Shaft w/handle 10'	
LG016SH	Graphite Oar Shaft w/handle 10' 6"	

NEW FOR 2012, 7' AND 8' PONTOON BOAT OARS.

SLGO8 is 8' 1 piece complete oar. SLGO7 is 7' 1 piece complete oar.

Beautiful woven graphite shafts. Nylon detachable blade with carbon fiber insert.

